Hochstrasse 355 CH-8200 Schaffhausen ② +41 52 647 42 00 info@hy-line.ch

HY-LINE AG

Effective June 2017 Supersedes July 2010



## Technical Data **4071**

# MLVB Multilayer varistor ESD suppressor





**Surface Mount Device** 

#### Product features

- Zinc oxide based ceramic chip
- Low capacitance to meet the need for high speed transient voltage protection
- Provides ESD protection with fast response time (<1ns) allowing equipment to pass IEC 61000-4-2 Level 4 Test
- Low profile designs for board space savings
- Low and stable leakage current reduces power consumption
- Low clamping voltage
- Lead free, halogen free and RoHS compliant for global applications

## **Applications**

- Computers and peripherals
- Digital cameras
- Mobile phones
- Medical equipment
- DVD Players
- MP3/Multimedia players
- LCD TV / Monitor
- External storage
- Cable/DSL Modems
- USB 2.0
- Set top boxes

	MLVB	04	<u>V18</u>	<u>C001</u>
Product Family ———				
Size —				
Working DC Voltage -				
Capacitance in pF* —				

\* Part numbers use "R" to denote decimal point for decimal values of pico farads.

#### **Packaging**

- Size 0402: 10,000 pieces per reel EIA (EIAJ)
- Size 0603: 4000 pieces per reel EIA (EIAJ)

Specifications								
Part		Working	Varistor Voltage	Clamping	Capacitance	Leakage		
Number	Size	Voltage (Vdc)	@1mAdc	Voltage	pF	Current (µA)		
MLVB04V18C0R5	0402	18	90-120	250*	0.5	<10		
MLVB04V18C001	0402	18	46-60	110*	1	<10		
MLVB04V18C003	0402	18	22-34	58	3	<10		
MLVB04V09C005	0402	9	11-17	35	5	<10		
MLVB06V18C0R5	0603	18	90-120	250*	0.5	<10		
MLVB06V18C001	0603	18	46-60	110*	1	<10		
MLVB06V18C003	0603	18	22-34	58	3	<10		
MLVB06V09C005	0603	9	11-17	35	5	<10		

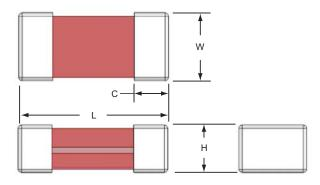
<sup>\*</sup> Maximum peak voltage across the varistor with 8/20µs waveform and 0.5A pulse current. Working Voltage (Vdc) - Maximum DC operating voltage the varistor can maintain and not exceed 10µA leakage current.

Capacitance - Device capacitance measured with zero volt bias 1V<sub>rms</sub> at 1MHz.



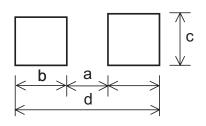
Varistor Voltage - Voltage across the device measured at 1mA DC current. Equivalent to V<sub>B</sub>, "breakdown voltage." Clamping Voltage - Maximum peak voltage across the varistor with 8/20µs waveform and 1A pulse current.

#### Dimensions - mm



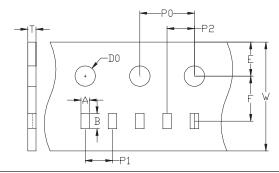
Size	L	W	Н	С	
0402	1.00±0.15	0.50±0.10	0.50±0.10	0.25±0.15	
0603	1.60±0.20	0.80±0.20	0.80±0.20	0.30±0.20	

### Recommended Pad Layout - mm (in)



Size	а	b	C	d
0402	0.51 (0.020)	0.61 (0.024)	0.51 (0.020)	1.70 (0.067)
0603	0.50 (0.020)	1.02 (0.040)	0.76 (0.030)	2.54 (0.100)

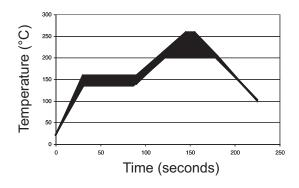
## Tape Packaging Specifications - mm



0402 Carrier Dimensions									
Α	В	W	Е	F	P0	P1	P2	D0	T
0.58 ±0.03	1.2 ±0.03	8.0 ±0.1	1.75 ±0.05	3.5 ±0.05	4.0 ±0.1	2.0 ±0.05	2.0 ±0.05	1.55 ±0.05	0.60 ±0.03
	0603 Carrier Dimensions								
0.90 ±0.20	1.80 ±0.20	8.0 ±0.30	1.75 ±0.10	3.50 ±0.05	4.00 ±0.10	-	2.00 ±0.05	1.50 ±0.10	-

# **Soldering Recommendations**

- Compatible with lead and lead-free solder reflow processes
- Peak reflow temperatures and durations:
  - IR Reflow = 260°C max for 30 sec. max.
  - Wave Solder = 260°C max. for 10 sec. max.
- Recommended IR Reflow Profile:



Life Support Policy: Eaton does not authorize the use of any of its products for use in life support devices or systems without the express written approval of an officer of the Company. Life support systems are devices which support or sustain life, and whose failure to perform, when properly used in accordance with instructions for use provided in the labeling, can be reasonably expected to result in significant injury to the user.

Eaton reserves the right, without notice, to change design or construction of any products and to discontinue or limit distribution of any products. Eaton also reserves the right to change or update, without notice, any technical information contained in this bulletin.

#### Eaton Electronics Division

1000 Eaton Boulevard Cleveland, OH 44122 United States www.eaton.com/electronics

All Rights Reserved Printed in USA Publication No. 4071 BU-SB10744 June 2017



HY-LINE Power Components Vertriebs GmbH Inselkammerstr. 10 D-82008 Unterhaching © +49 89/ 614 503 -10 power@hy-line.de

HY-LINE AG

Hochstrasse 355 CH-8200 Schaffhausen ② +41 52 647 42 00 info@hy-line.ch



All other trademarks are property of their respective owners

