

Power Inductor

Single Winding, SMD CTX01-16025



Description:

- 150°C maximum total operating temperature
- 17.7 x 12.85 x 7.55mm maximum surface mount package
- Amorphous core material
- Closed magnetic path reduces EMI
- · RoHS compliant
- Rugged mounting

Applications

- DC-DC converters
- Battery power
- Automotive systems
- Notebook/Desktop power
- Differential mode inductor
- Buck and boost converter

Environmental Data

- Storage temperature range: -40°C to +150 °C
- Operating temperature range: -40°C to +150°C (Range is application specific)

RoHS 2002/95/EC

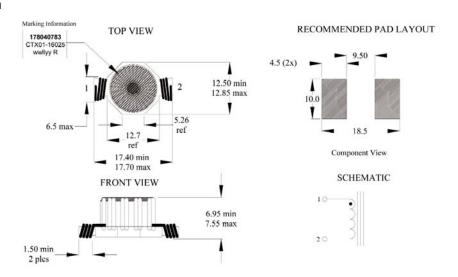
• Solder reflow temperature: +260°C maximum for 10 seconds maximum

Product Specifications						
Part Number	Rated Inductance(µH)	OCL(1) ± 25% (µH)	I _{rms⁽²⁾ Amps}	I _{sat⁽³⁾ Amps}	$DCR^{\scriptscriptstyle(4)}\;\Omega$ Typ.	DCR ⁽⁴⁾ Ω Max.
CTX01-16025	120	120	2.0	1.7	0.052	0.062

⁽¹⁾ Open circuit inductance test parameters: 100kHz, 0.10V, 0.0Adc, tolerance is $\pm 25\%$

(4) DCR limits @ 20°C.

Dimensions - mm

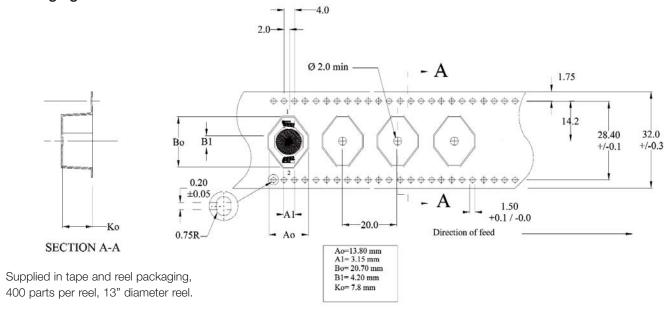


0308 BU-SB08057 Page 1 of 2 Data Sheet 4320 **COOPER** Bussmann

⁽²⁾ I_{rms}: DC current for an approximate ΔT of 30°C without core loss. Derating is necessary for AC currents. PCB layout, trace thickness and width, air-flow, and proximity of other heat generating components will affect the temperature rise. It is recommended that the temperature of the part not exceed 150°C under worst case operating conditions verified in the end application.

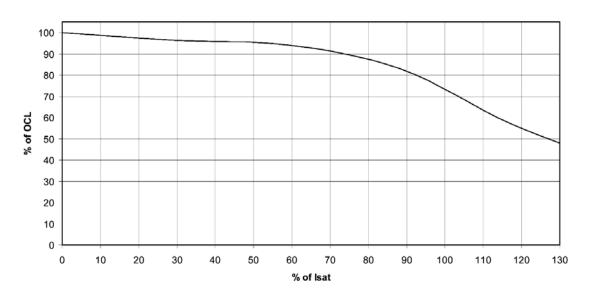
⁽³⁾ $\rm I_{\mbox{\footnotesize Sat}}$ Amps peak for approximately 30% rolloff @25°C

Packaging Information - mm



Inductance Characteristics

OCL vs Isat



North America Cooper Bussmann

Tol: 1-561-98-410 Tol: 1-561-998-4100 Fax: 1-561-98-4100 Tol: 1-561-241-6640 Tol! Free: 1-888-414-2645 Cooper Bussmann P.O. Box 14460 St. Louis, MO 63178-4460 Tel: 1-636-394-2877 Fax: 1-636-527-1607

Europe

Cooper Bussmann Cooper (UK) Limited Burton-on-the-Wolds Leicestershire • LE12 5TH UK Tel: +44 (0) 1509 882 737 Fax: +44 (0) 1509 882 786 Cooper Bussmann Avda. Santa Eulalia, 290 08223

Terrassa, (Barcelona), Spain Tel: +34 937 362 812 +34 937 362 813 Fax: +34 937 362 719

Asia Pacific

Cooper Bussmann 1 Jalan Kilang Timor #06-01 Pacific Tech Centre Singapore 159303 Tel: +65 278 6151 Fax: +65 270 4160

The only controlled copy of this Data Sheet is the electronic read-only version located on the Cooper Bussmann Network Drive. All other copies of this document are by definition uncontrolled. This bulletin is intended to clearly present comprehensive product data and provide technical information that will help the end user with design applications. Cooper Bussmann reserves the right, without notice, to change design or construction of any products and to discontinue or limit distribution of any products. Cooper Bussmann also reserves the right to change or update, without notice, any technical information contained in this bulletin. Once a product has been selected, it should be tested by the user in all possible applications.

Life Support Policy: Cooper Bussmann does not authorize the use of any of its products for use in life support devices or systems without the express written approval of an officer of the Company. Life support systems are devices which support or sustain life, and whose failure to perform, when properly used in accordance with instructions for use provided in the labeling, can be reasonably expected to result in significant injury to the user.

© 2008 Cooper Bussmann St. Louis, MO 63178 www.cooperbussmann.com







Data Sheet 4320



0308 BU-SB08057 Page 2 of 2